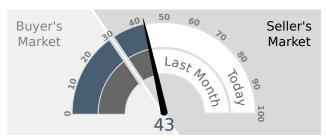


TEMPLETON, CA 93465 Single-Family Homes

This week the median list price for Templeton, CA 93465 is \$1,950,000 with the market action index hovering around 43. This is about the same as last month's market action index of 43. Inventory has increased to 25.

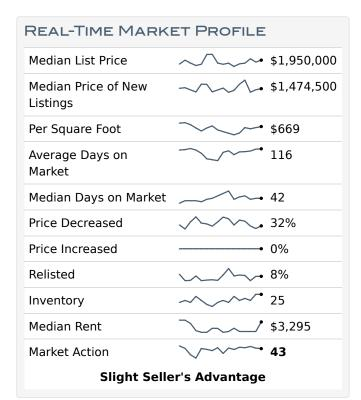
MARKET ACTION INDEX

This answers "How's the Market?" by comparing rate of sales versus inventory.

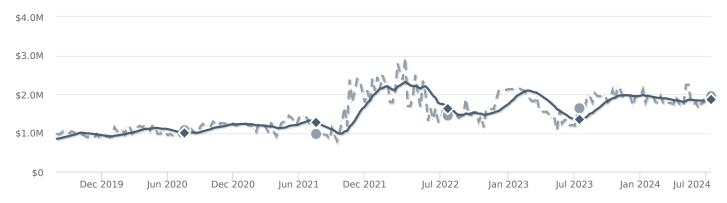


Slight Seller's Advantage

In the last few weeks the market has achieved a relative stasis point in terms of sales to inventory. However, inventory is sufficiently low to keep us in the Seller's Market zone so watch changes in the MAI. If the market heats up, prices are likely to resume an upward climb.



MEDIAN LIST PRICE



7-Day Average
90-Day Average

MARKET SEGMENTS

Each segment below represents approximately 25% of the market ordered by price.

Median Price	Sq. Ft.	Lot Size	Beds	Bath	Age	New	Absorbed	DOM
\$5,325,000	3,900	10 - 20 acres	4	3.5	17	0	0	59
\$2,422,500	3,507	10 - 20 acres	4	3.3	24	0	0	84
\$1,760,000	2,880	2.5 - 5 acres	4	3.5	33	1	1	52
\$975,000	1,783	5 - 10 acres	3	2.5	37	1	1	35